شركة الصناعات الهندسية الثقيلة وبناء السفن ش.م.ك (عامة)



Heavy Engineering Industries & Shipbuilding Co. K.S.C (Public)

Date:16 August 2023

Reference: CM/AR//120/2023

التاريخ: 16 أغسطس 2023

CM/AR//120/2023 : قارة

To: Boursa Kuwait

Greetings,

المحترمين

السادة / شركة بورصة الكوبت

تحية طيبة وبعد،،،

Subject: Disclosure of material information Analyst conference 2nd quarter for the period Ended on 30/06/2023:

Reference to Our disclosure dated 10/08/2023 & article No. (7-8) "Listed Company Obligations" of Boursa Kuwait rulebook

We would like to inform that The Analyst Conference was held on 16/08/2023 at 2:00 pm (Local Time).

كما يرجى العلم بأنه لم يتم تداول أي معلومة جوهرية خلال Kindly note that no material information has been revealed during the conference.

مرفق طيه العرض التقديمي، وسوف يتم نشر محضر المؤتمر Conference Presentation is attached herewith and the Analyst Conference Transcript will be published within 3 days from the date of conference.

الموضوع: إفصاح عن معلومات جوهرية مؤتمر المحللين للربع الثاني للفترة المنتهية في 2023/06/30:

بالإشارة إلى إفصاحنا المؤرخ في 2023/08/10، وإلى المادة (8-7) "إلتزامات الشركة المُدرجة" من كتاب قواعد البورصة.

نحيطكم علماً بأن مؤتمر المحللين قد إنعقد بتاريخ 2023/08/16 في تمام الساعة 2:00 ظهراً حسب التوقيت المحلي.

المؤتمر .

خلال 3 أيام من تاريخ عقد المؤتمر.

Yours Sincerely



مرزوق ناصر الخرافي رئيس مجلس الإدارة Marzouk Naser Al-Kharafi Chairman

وتفضلوا بقبول وافر التقدير والاحترام،،،

Copy For: Capital Markets Authority.

- نسخة إلى : هيئة أسواق المال

Tel: +965 24624000 Fax: +965 24830291 P.O.Box: 21998, Safat 13080, Kuwait

Email: heisco@heisco.com Commercial Reg. No: 20735

Issued and Paid-Up Capital: KD 18,024,151.700 Authorized Capital: KD 22,000,000

نموذج الإفصاح عن المعلومات الجوهرية Material Disclosure Form

Date	16 August 2023	16 أغسطس 2023	التاريخ
Name of the listed company	Heavy Engineering Industries & Shipbuilding Co. K.S.C. (Public)	شركة الصناعات الهندسية الثقيلة وبناء السفن (ش.م.ك) عامة	إسم الشركة المدرجة
Material Information	We would like to inform that The Analyst Conference was held on 16/08/2023 at 2:00 pm (Local Time). Kindly note that no material information has been revealed during the conference. Conference Presentation is attached herewith, and the Analyst Conference Transcript will be published within 3 days from the date of conference.	نحيطكم علماً بأن مؤتمر المحللين قد إنعقد بتاريخ 2023/08/16 في تمام الساعة 2:00 ظهراً حسب التوقيت المحلي. كما يرجى العلم بأنه لم يتم تداول أي معلومة جوهرية خلال المؤتمر. مرفق طيه العرض التقديمي وسوف يتم نشر محضر المؤتمر خلال 3 أيام من تاريخ عقد المؤتمر.	المعلومة الجوهرية
Significant Effect of the material information on the financial position of the company	Not Applicable.	لا ينطبق.	أثر المعلومة الجوهرية على المركز المالي للشركة

Significant Effect on the financial position shall be mentioned if the material information can measure that effect, excluding the financial effect resulting from tenders or similar contracts.

If a Listed Company, which is a member of a Group, disclosed some material information related to it and has Significant Effect on other listed companies' which are members of the same Group, the other companies' disclosure obligations are limited to disclosing the information and the financial effect occurring to that company itself.

يتم ذكر الأثر على المركز المالي في حال كانت المعلومة الجوهرية قابلة لقياس ذلك الأثر، ويستثنى الأثر المالي الناتج عن المناقصات و الممارسات وما يشبهها من عقود.

إذا قامت شركة مدرجة من ضمن مجموعة بالإفصاح عن معلومة جوهرية تخصها ولها إنعكاس مؤثر على باقي الشركات المدرجة من ضمن المجموعة، فإن واجب الإفصاح على باقي الشركات المدرجة ذات العلاقة يقتصر على ذكر المعلومة والأثر المالي المترتب على تلك الشركة بعينها.







شركة الصناعات الهندسية الثقيلة وبناء السفن ش.م.ك (عامة) HEAVY ENGINEERING INDUSTRIES & SHIPBUILDING CO. K.S.C (Public)



INVESTOR PRESENTATION1st Half 2023 I Virtual Summit

Agenda Page **Disclaimer Vision & Mission** 5 **About HEISCO** 3 4 **HEISCO's Strategy** 6 **Performance Highlights** 5 8 6 **Financial Overview** 14 **Appendix** 16 8 Q & A

Disclaimer

FORWARD - LOOKING STATEMENTS

This information set out in this presentation and provided in the discussion subsequent thereto does not constitute an offer or solicitation of an offer to buy or sell securities. It is solely for use as an investor presentation and is provided as information only. This presentation does not contain all the information that is material to an investor.

This presentation has been prepared by, and is the sole responsibility of, Heavy Engineering Industries and Shipbuilding Co. KSCP ("Group"). The information herein may be amended and supplemented and may not as such be relied upon for the purpose of entering into any transaction.

This document is furnished to you solely for your information. You may not reproduce it or redistribute it to any other person.

No person shall have any right of action against the Group or any other person in relation to the accuracy or completeness of the information contained in the presentation. Nothing in this presentation shall form the basis of any contract or commitment whatsoever.

No person is authorized to give any information or to make any representation not contained in and not consistent with this presentation, and if given or made such information or representation must not be relied upon as having been authorized by or on behalf of the Group.

This presentation does not disclose all the risks and other significant issues related to an investment in any securities/ transaction. Past performance indicative of future results. The Group is under no obligation to update or keep current the information contained herein.

This Presentation may contain forward -looking statements that involve assumptions, risks, and uncertainties. These statements may be identified by such word as "may", "plans", "expects", "believes" and similar expressions or by their context. The Group does not assume any obligation to update its views of such risks and uncertainties or to publicly announce the result of any revisions to the forward-looking statements made herein.

ROUNDING ADJUSTMENTS

Certain monetary amounts, percentages and other figures included on this presentation have been subject to rounding adjustments. Accordingly, figures shown as totals in certain tables or charts may not be the arithmetic aggregation of the figures that precede them, and figures expressed as percentages in the text may not total 100% or, as applicable, when aggregated, may not be the arithmetic aggregation of the percentage that precede them.



HEISCO's Vision

HEISCO will become the customer's first preferred Company for Shipbuilding, Ship Repair, Fabrication, Construction, Industrial Maintenance, Dredging and Offshore services inside Kuwait. HEISCO also aims to expand its business operations in Middle East and North Africa.

HEISCO's Mission

HEISCO aims to expand its business operations, focusing on countries such as Saudi Arabia, Qatar, Oman, Bahrain and Iraq. The company intends to identify potential business opportunities in these regions in the Oil & Gas, Refineries & Power sectors in Civil, Mechanical, Electrical & Instrumentation Construction and Fabrication Services

About HEISCO

We are determined to provide complete service to our customers in Shipbuilding, Ship Repair, Fabrication, Construction, Industrial Maintenance, Dredging, and Offshore works. We are committed to achieving sustained growth by meeting our customers' schedules and quality requirements. We will provide value-added services at competitive prices by evolving efficient cost-control measures and regularly upgrading our resources.

HEISCO's wide ranging fields of activities and capabilities are performed through:

- Shipyard
- Oil & Gas Construction
- Industrial Maintenance
- Fabrication Services
- Trading
- Testing & Calibration
- Quality Control & Testing
- Scaffolding Services
- Galvanizing Plant
- Onshore & Offshore (through Gulf Dredging & General Contracting Co. K.S.C. (Closed) subsidiary company.
- Technical Specialized Manpower Supply (through HEISCO for Technical Specialized Manpower Supply Co. W.L.L. subsidiary Company)

HEISCO/Gulf Dredging has branches in Iraq and Kingdom of Saudi Arabia to expand its services and take advantage of emerging markets in the region.

HEISCO's Strategy



- Plans to expand the business in Saudi Arabia by involving a team of experienced local personnel while meeting stringent Saudization requirements.
- Plans to strategically expand our business in Iraq in potential oil sector through direct clients/partnering with reputed international contractors.
- Registering with Qatar Energy as a Project Preferred Manufacturer and plans to establish a branch / appoint a local agent to participate in direct bidding.
- Focuses on potential projects in Offshore and Marine Construction in the region and associating with suitable potential partners in the respective countries to strengthen our participation in tenders/bids.
- Aims to target potential markets in the Oil & Gas, Refineries & Power sector in Civil, Mechanical, Electrical & Instrumentation Construction and Fabrication services in Kuwait, Saudi Arabia, Qatar, Oman, Bahrain, and Iraq.
- Plans to work as subcontractor to the main/epc contractors such as JGC, TR, SAIPEM, HDEC, L&T, and SINOPEC to secure projects and increase revenue to achieve targets, especially in Saudi Arabia and Qatar.

PERFORMANCE HIGHLIGHTS – CONSOLIDATED



Total Revenue

个19%

66.99 H1-2023

56.19 H1-2022



EBITDA

个14%

5.44 H1-2023

4.77 H1-2022



NET PROFIT

个23%

2.47 H1-2023

2.01 H1-2022

KD' Million



EPS

个23%

13.69 H1-2023

11.15 H1-2022



ASSETS

个2%

179.91 H1-2023 176.59 FY-2022



EQUITY

↓2%

69.42 H1-2023 70.80 FY-2022

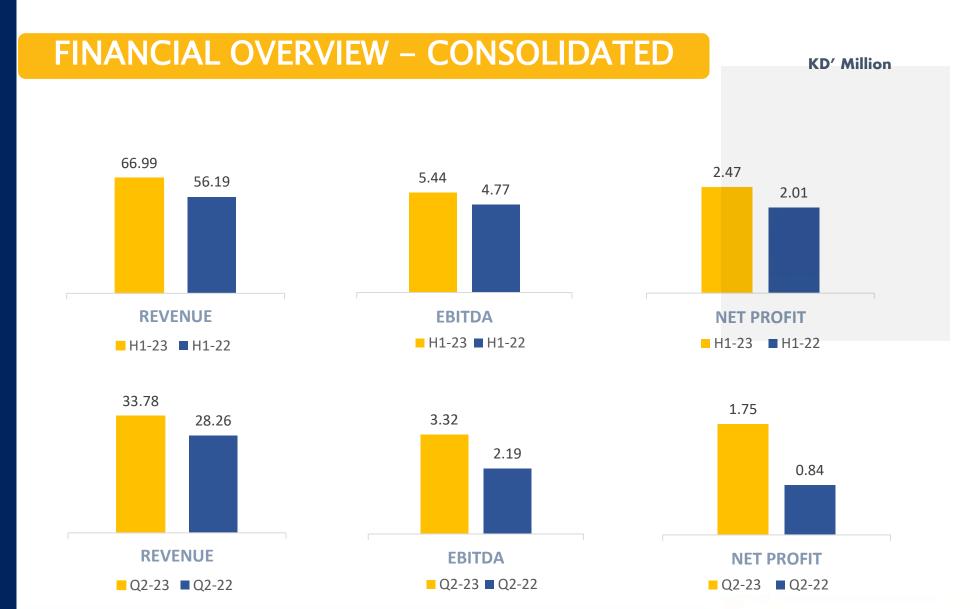


BORROWINGS

个1%

35.02 H1-2023

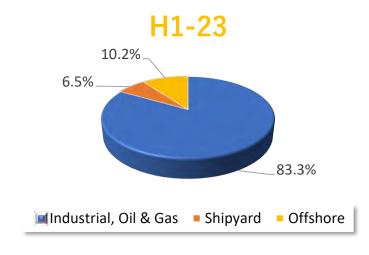
34.76 FY-2022

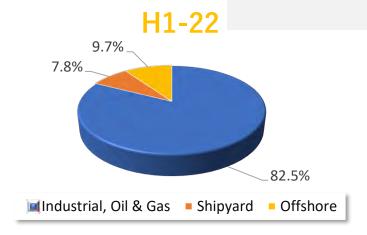


BREAKDOWN OF REVENUE BY BUSINESS LINE - CONSOLIDATED

KD '000

BUSINESS LINE	H1-23	H1-22	H1-23	H1-22	% Change
INDUSTRIAL, OIL & GAS	55,826	46,362	83.3%	82.5%	20.4%
SHIPYARD	4,354	4,358	6.5%	7.8%	-0.1%
OFFSHORE	6,819	5,474	10.2%	9.7%	24.6%
TOTAL REVENUE	66,999	56,194	100%	100%	19.2%

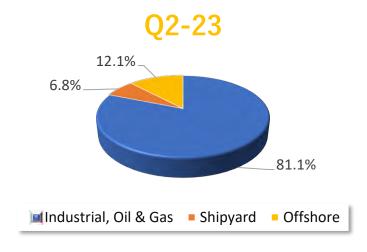


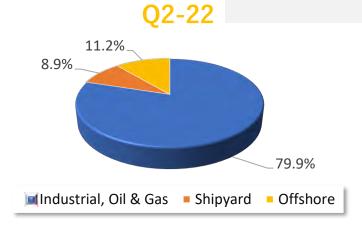


BREAKDOWN OF REVENUE BY BUSINESS LINE - CONSOLIDATED

KD '000

BUSINESS LINE	Q2 -23	Q2-22	Q2 -23	Q2-22	% Change
INDUSTRIAL, OIL & GAS	27,406	22,584	81.1%	79.9%	21.4%
SHIPYARD	2,298	2,516	6.8%	8.9%	-8.7%
OFFSHORE	4,071	3,160	12.1%	11.2%	28.8%
TOTAL REVENUE	33,775	28,260	100%	100%	19.5%





COMMON SIZE ANALYSIS-STATEMENT OF INCOME - CONSOLIDATED

	H1-23	H1-22	Q2-23	Q2-22	H1-23	H1-22	Q2-23	Q2-22
Revenue	66,999,870	56,194,333	33,775,508	28,260,274	100.00%	100.00%	100.00%	100.00%
Cost of sales	(62,260,434)	(52,527,667)	(30,776,757)	(26,780,481)	-92.93%	-93.48%	-91.12%	-94.76%
Gross Profit	4,739,436	3,666,666	2,998,751	1,479,793	7.07%	6.52%	8.88%	5.24%
Other income	228,105	654,275	81,700	384,691	0.34%	1.16%	0.24%	1.36%
General and administrative expenses	(1,990,890)	(1,935,559)	(1,083,484)	(959,260)	-2.97%	-3.44%	-3.21%	-3.39%
Investment income / (loss)	84,419	77,413	85,001	(674)	0.13%	0.14%	0.25%	0.00%
Expected credit loss on financial assets (net)	259,685	172,346	142,781	220,134	0.39%	0.31%	0.42%	0.78%
Finance costs	(829,815)	(512,050)	(429,261)	(253,902)	-1.24%	-0.91%	-1.27%	-0.90%
Foreign exchange gain/(loss)	99,003	3,918	50,147	18,462	0.15%	0.01%	0.15%	0.07%
Profit before contribution to taxes	2,589,943	2,127,009	1,845,635	889,244	3.87%	3.79%	5.46%	3.15%
Contribution to Kuwait Foundation for Adv. of Sciences	(18,458)	(16,482)	(11,833)	(5,436)	-0.03%	-0.03%	-0.04%	-0.02%
National Labour Support Tax	(74,672)	(71,562)	(57,235)	(29,661)	-0.11%	-0.13%	-0.17%	-0.10%
Zakat expense	(29,869)	(28,625)	(22,894)	(11,865)	-0.04%	-0.05%	-0.07%	-0.04%
Net profit for the period	2,466,944	2,010,340	1,753,673	842,282	3.68%	3.58%	5.19%	2.98%
Earning per share (fils)	13.69	11.15	9.73	4.67				

AWI 106 Att. 7 Rev. 2 24 Jan. 2021 Page 11 Date : <u>10 Aug 2023</u> Rev. :<u>00</u>

RATIO ANALYSIS - CONSOLIDATED

PROFITABILITY	H1-23	H1-22	CHANGE	FY-22
Gross Profit %	7.07%	6.52%	个0.55%	7.81%
EBIT %	5.10%	4.70%	↑0.41%	4.55%
EBITDA %	8.12%	8.50%	↓-0.38%	9.41%
Net Profit Margin -%	3.68%	3.58%	↑0.10 %	4.55%
ROA	1.45%	1.18%	↑0.26%	3.27%
ROE	3.55%	2.99%	个0.56%	7.95%
LEVERAGE	Jun-23	Jun-22	Change	FY-22
Total Debt % of Total Assets %	0.19	0.18	↑0.01	0.20
Debt to Equity	1.59	1.40	↑0.19	1.49
Interest Coverage Ratio	4.12	5.15	↓-1.03	6.21
LIQUIDITY	Jun-23	Jun-22	Change	FY-22
Current Ratio	1.22	1.25	↓-0.03	1.30
Quick Ratio	1.09	1.12	↓-0.03	1.17
Working Capital to Total Assets	0.11	0.11	↑0.00	0.14

FINANCIAL POSITION / CASH FLOW - CONSOLIDATED

Consolidated Statement of Financial	Position as at 30 Jur	ne 2023	Consolidated Statement of Cash Flow - 30 June	2023	
	Kuwaiti	Dinars		Kuwaiti	Dinars
	H1-23	FY-22		H1-23	H1-22
NON CURRENT ASSETS	72,423,939	69,917,883	PROFIT FROM OPERATIONS	2,466,944	2,010,340
CURRENT ASSETS	107,491,276	106,673,655	CHANGES IN WORKING CAPITAL	8,653,097	10,521,775
TOTAL ASSETS	179,915,215	176,591,538	NET CASH GENERATED FROM OP ACTIVITIES	11,120,041	12,532,115
NON CURRENT LIABILITIES	22,699,864	23,638,069	NET CASH USED IN FROM INVESTING ACTIVITIES	(5,886,589)	(4,741,547)
CURRENT LIABILITIES	87,788,815	82,234,999	NET CASH USED IN FROM FIN. ACTIVITIES	(4,869,175)	(5,949,145)
TOTAL LIABILITIES	110,488,679	105,873,068	INCREASE IN CASH & CASH EQUIVALENTS	364,277	1,841,423
EQUITY	69,426,536	70,718,470	CASH & CASH EQUIV. AT BEGINNING OF PERIOD	5,559,459	4,707,797
TOTAL EQUITY AND LIABILITIES	179,915,215	176,591,538	CASH & CASH EQUIV. AT PERIOD END	5,923,736	6,549,220

COMMON SIZE ANALYSIS - STATEMENT OF FINANCIAL POSITION - CONSOLIDATED

ASSETS	H1-23	FY-22	H1-22	H1-23	FY-22	H1-22
Non Curent Assets						
Right–of-use-assets	329,206	377,829	430,768	0.18%	0.21%	0.27%
Property, plant and equipment Investment securities	67,953,787	63,878,521	60,334,947	37.77%	36.17%	37.38%
Investment securities	1,773,250	1,927,298	2,033,419	0.99%	1.09%	1.26%
Trade and other receivables	2,367,696	3,734,235	12,060,028	1.32%	2.11%	7.47%
Total Non Current Assets	72,423,939	69,917,883	74,859,162	40.25%	39.59%	46.37%
Current assets						
Inventories	12,207,176	10,792,914	9,096,127	6.78%	6.11%	5.63%
Contract assets	52,875,467	49,763,539	42,054,033	29.39%	28.18%	26.05%
Trade and other receivables	36,284,188	40,357,034	28,663,332	20.17%	22.85%	17.76%
Cash and bank balances	6,124,445	5,760,168	6,749,929	3.40%	3.26%	4.18%
Total Current Assets	107,491,276	106,673,655	86,563,421	59.75%	60.41%	53.63%
TOTAL ASSETS	179,915,215	176,591,538	161,422,583	100.00%	100.00%	100.00%

COMMON SIZE ANALYSIS - STATEMENT OF FINANCIAL POSITION - CONSOLIDATED

EQUITY AND LIABILITIES	H1-23	FY-22	H1-22	H1-23	FY-22	H1-22
<u>Equity</u>						
Attributable to Parent Company's shareholders Share capital	18,024,152	18,024,152	18,024,152	10.02%	10.21%	11.17%
Share Capital	16,024,152	16,024,152	18,024,132	10.02%	10.21%	11.17%
Statutory reserve	10,946,089	10,946,089	10,946,089	6.08%	6.20%	6.78%
General reserve	10,021,936	10,021,936	9,416,983	5.57%	5.68%	5.83%
Fair valuation reserve	626,457	780,505	886,625	0.35%	0.44%	0.55%
Retained earnings	29,804,431	30,942,622	27,930,581	16.57%	17.52%	17.30%
Non-controlling interests	3,471	3,166	2,975	0.00%	0.00%	0.00%
Total Equity	69,426,536	70,718,470	67,207,405	38.59%	40.05%	41.63%
Non-Current Liabilities		_			_	_
Post employment benefits	18,859,773	18,203,489	17,051,034	10.48%	10.31%	10.56%
Lease liabilities	197,123	269,753	250,109	0.11%	0.15%	0.15%
Due to a company	0	716,484	1,335,022	0.00%	0.41%	0.83%
Due to banks	1,264,163	2,014,163	3,268,163	0.70%	1.14%	2.02%
Trade and other payables	2,378,805	2,434,180	2,951,181	1.32%	1.38%	1.83%
Total Non-Current Liabilities	22,699,864	23,638,069	24,855,509	12.62%	13.39%	15.40%
Current liabilities						
Lease liabilities	97,959	97,959	117,959	0.05%	0.06%	0.07%
Contract liabilities	971,081	207,040	899,712	0.54%	0.12%	0.56%
Due to a company	1,419,054	1,398,214	1,446,814	0.79%	0.79%	0.90%
Due to banks	33,759,439	32,754,468	26,097,228	18.76%	18.55%	16.17%
Trade and other payables	51,541,282	47,777,318	40,797,956	28.65%	27.06%	25.27%
Total Current liabilities	87,788,815	82,234,999	69,359,669	48.79%	46.57%	42.97%
Total liabilities	110,488,679	105,873,068	94,215,178	61.41%	59.95%	58.37%
Total Equity and Liabilities	179,915,215	176,591,538	161,422,583	100.00%	100.00%	100.00%







THANK YOU





Head Office - Shuwaikh Port

P.O. Box 21998 Safat 13080, Kuwait

Tel.: (965) 2462 4000 or 2483 5488 Fax: (965) 2483 0291 or 2462 4001

Oil & Gas - Mina Abdullah

P. O.Box 10155 Shuaiba 65452, Kuwait

Tel.: (965) 2462 4000 or 2325 3000

Fax: (965) 2326 2142

